# Web application for presentation and registration ADI

Technical white paper Consulting Engineering

www.la-con.com

#### Table of contents:

<u>1</u>	SUMMARY3
<u>2</u>	INTRODUCTION3
<u>3</u>	WEB SITE DESCRIPTION3
3.1	MAIN SCREEN3
	REGISTRATION FOR SYMPOSIUM WITH MANDATORY FIELDS4
3.3	REGISTRATION FOR SYMPOSIUM WITH DESIRABLE FIELDS5
<u>4</u>	BENEFITS OF ADI WEB APPLICATION6

# 1 Summary

This web application is developed in Microsoft ASP.NET 2.0 technology and MS SQL Server 2000 database. It has Ajax capabilities so the rendering on the browser is smooth. Only the portion of the page that is changed causes post back to the server, not the entire page.

The application main purpose is to be presentation site for the company ADI International Institute for Advancement of Drug Development. It shows the organizational structure of the company, its services to the clients, publication of medical and pharmaceutical literature etc.

The application has modules for registration of users that want to participate in some events that are organized by the ADI Company.

### 2 Introduction

The application is web based presentation site for displaying the latest news for the company with modules for registration on some events such as symposiums, courses etc. This web application is developed in Microsoft ASP.NET 2.0 technology and MS SQL Server 2000 database. It has Ajax capabilities so the rendering on the browser is smooth. Only the portion of the page that is changed causes post back to the server, not the entire page.

# 3 Web Site Description

#### 3.1 Main screen

The application is hosted on web server and it can be reached by typing the URL of the web application in any web browser. When user starts the application, the first screen that is shown is like figure 3-1. On this welcome screen the user can see the latest news and events.



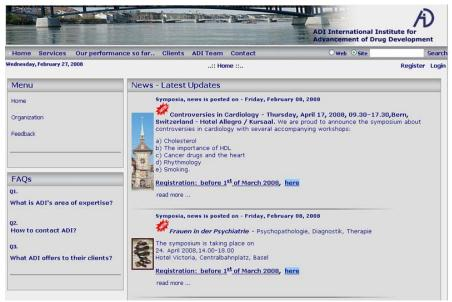


Figure 1 - Main screen

### 3.2 Registration for symposium with mandatory fields

Because ADI company main business is connected with medical and pharmaceutical stuff it organizes some symposiums and events. They are described within the web site. Registration for symposium can be done by clicking the link for registration. Then pop-up window is opened and the user needs to enter information in the fields and to click the registration button. This form is specific because of the way of the user selects the order of the events that he wants to participate in the symposium.

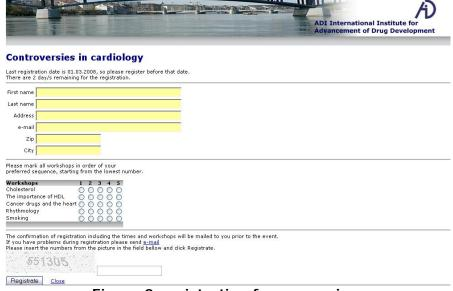


Figure 2-registration for symposium



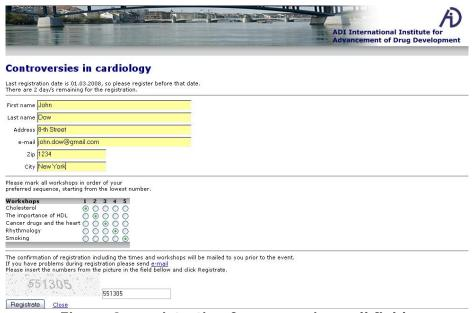


Figure 3 - registration for symposium, all fields

## 3.3 Registration for symposium with desirable fields

This is another form for registration on other kind of symposium. The user need to enter all fields and to choose or not his participation in particular event according to his desire on the symposium.

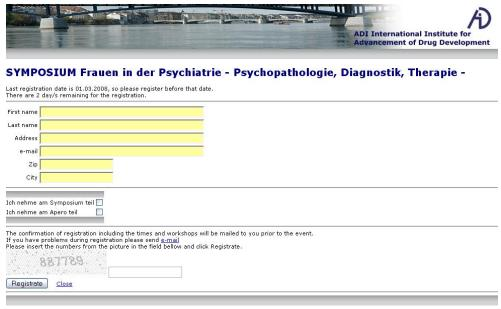


Figure 4 - Registration for symposium



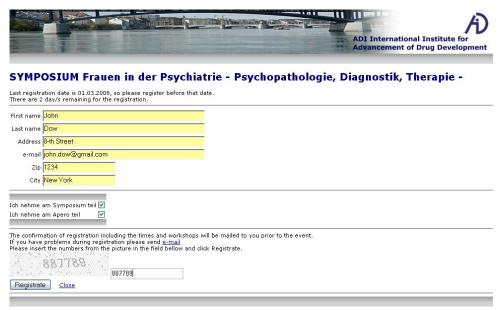


Figure 5 - Registration for symposium

# 4 Benefits of ADI Web Application

The main benefit of this application is the clear picture of all guests that are going to participate in the symposium or event organized by the ADI Company.

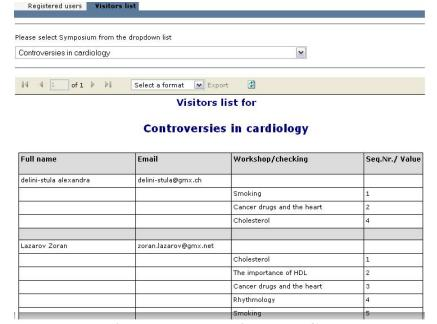


Figure 6 - Report for guest list

